5 Simplex

UL, ULC, and CSFM Listed; FM Approved*

True Alarm Fire Alarm Systems

Fire Alarm Network Annunciators
TrueSite Graphic Annunciators; Version 4.02

Features

TrueSite Graphic Annunciator general features:

- Simplex® fire alarm network connected graphical interface
- Supports standard fire service annunciation icons to provide firefighter and first responders with critical fire response information
- Custom alarm and system messages can intuitively guide emergency responders; important information (HAZMAT locations, contact information, etc.) can be quickly presented
- **Color graphical annunciation** capacity for up to 100,000 points
- Floatable and dockable windows allows windows to either be fixed (docked) or floatable
- Password Security supports 8 to 16 alphanumeric passwords with configurable lockout for quantity of failed attempts
- Quad monitor support allows multiple active windows such as putting the Alarm List Window on one monitor and the Graphics Window on another, with up to 4 total supported monitors
- Pan-and-zoom features allow precise dynamic navigation within a graphic screen for rapid and convenient selection of the area of interest
- Configurable coverage zones allow user defined areas or zones within a graphics screen to be highlighted to indicate the area of activity without zooming into the point of interest
- Auto-jump allows the screen view to automatically jump to a graphic at a predetermined zoom level with the active device centered on the screen; alternately, the system can be selected to auto-jump to the Alarm List window
- Captive or Non-Captive modes support dedicated annunciator operation (captive) or annunciator operation with other Windows applications (word processing, spreadsheet, etc.) where annunciator activity takes precedence (non-captive)
- Extensive historical logging; up to 500,000 events; information is compatible with spreadsheet and database programs for report customization
- **Multiple password** controlled operator levels with selectable feature access
- Available optional connections for printers or other compatible systems
- **Operating Systems**; Compatible with Windows 7 & 10 Professional or Enterprise

Agency listings:

• UL 864 and ULC-S527 as Control Unit Annunciator

Simple: | Simpl

TrueSite Graphic Annunciator (optional second monitor with expanded desktop shown)

Additional annunciator system features:

- TrueSite Workstation Mobile Client allows compatible iOS and Android devices to access system information
- **Export to XML** allows TrueSite Workstation data to be easily exported for report generation and customization
- Node Name supports including a description of the specific building or area associated with a point in the annunciator views and reports
- Web Browser Command Link enables the ability to easily call up an external web page or link (web-cam, etc.) with a single command button on a graphic screen
- RAID 1 Support provides a real-time "mirror" image on a secondary hard drive. Operation will automatically transition to the alternate drive on a drive failure without loss of operation. RAID support is available to systems that do not use the Backup Utility.
- Backup Utility can be configured to automatically backup specified directories, including TSW job data, to the secondary hard drive. The Backup utility is available to systems that do not use RAID.
- Sound files (WAV) can be used to create custom audible status annunciation using local onboard speakers
- **Fahrenheit or Celsius** temperatures can be displayed for screens showing heat sensor temperatures

Graphic screens details:

- Over 30,000 custom field generated and edited graphic screen capacity is available
- Multiple import and export formats are supported (refer to page 4 for details)

Additional Fire Alarm Network capabilities:

- Multiple annunciators can be nodes on the same fire alarm network to provide redundant operations for improved survivability
- Connect to up to seven (7) separate network loops
- Graphical diagnostic tools identify network node and loop status
- Provides event printing (with compatible printer), view or print of status and service report information, and print graphic screens (see page 7 for printing details)
- * See CSFM Listing 7300-0026:323 for allowable values and/or conditions concerning material presented in this document. Additional listings may be applicable; contact your local Simplex product supplier for the latest status. Listings and approvals under Simplex Time Recorder Co. are the property of Tyco Fire Protection Products.

Features (Continued)

Additional Fire Alarm Network capabilities (continued):

- Compatible with IMS (Information Management Systems) and GCC (Graphic Command Center) on the same fire alarm network
- 2120 Multiplex Serial Line Interface (SLI) allows connection to up to eight, 2120 Multiplex systems

Selectable computer and monitor options:

- Computers are available as desktop or rack mount with mouse operation and/or touchscreen operation providing convenient user interface
- Desktop LCD widescreen, high resolution LED backlit monitors are 22 inch class, 21.5 inch (546 mm) diagonal, provide 1920 x 1080 resolution, and are available with or without touchscreen
- Wall mount LCD widescreen, high resolution monitors are 42 inch (1067 mm) diagonal, provide 1920 x 1200 resolution, and are available with or without touchscreen
- Rack mount LCD high resolution monitors are 19 inch (483 mm) diagonal with touchscreen and provide 1280 x 1024 resolution

Description

Network Annunciation. TrueSite Graphic Annunciators provide annunciation and status display for Simplex Fire Alarm Networks using a personal computer based graphical interface with a high resolution, color display.

Operation

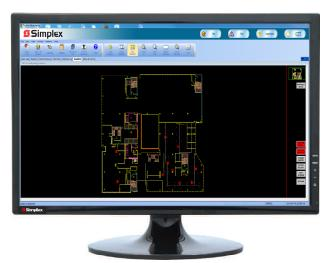
Operation. When fire alarm network status changes occur, the screen displays the type and location of the alarm (or other activity) and the appropriate header buttons appear. In the historical log screen below in Figure 1, Fire, Priority 2, Supervisory, and Trouble buttons are shown with an active Trouble indicated.

Sample Screens. Figure 1 (below) is representative of historical log screen detail. Figure 2 (on page 4) is representative of a system graphic screen with icons representing the devices of interest. Screen choices can be configured per system preference. However, when using multiple optional monitors, multiple windows can be visible simultaneously for operator convenience.

Ease of Operation. With touchscreen monitors, the operator touches the screen area in alarm (or uses the mouse control) to access a more detailed view of the alarmed zone or device. With the proper password access, the operator has the ability to acknowledge alarm and trouble conditions, activate signal silence, and perform system reset directly from the workstation screens.

Product Image Reference

Note: Graphics not to scale



21.5" Desktop Monitor



42" Monitor



Desktop PC



Rackmount

Operation (Continued)

Programmable Activity Timeout allows an unattended monitor to revert to the login screen when the configured time period expires.

Individual User Preferences appear when the user logs in. Options include: Font Size (default or large); Toolbar Size (small or large); Interface Theme (MS Office 2003 or System); Floating Window Options (select whether to show Menu bar or show Tool bar).

Historical Log and List Details. Figure 1 below shows historical log details. The display format is similar to the display for active list items such as the alarm list. Displayed information can be sorted on-screen by each category shown (number, time, date, point name, etc.). List information can be reviewed on the screen or printed at a local or remote system printer.

Customized Response. Custom alarm and trouble messages can be added and field edited to provide operator response assistance. Point specific information, such as hazardous material storage and lists of people to notify, can be automatically or selectively displayed.

Password Control

Multiple Access Levels. Operator access level is determined during log-in. Select functional access to match the training and responsibility of the operator. Operators with additional TrueSite Graphic Annunciator and fire alarm network training may be qualified for access to more detail. For operators who are primarily concerned with immediate facility security, a lower level access will provide the information necessary for proper response but will not allow access to areas beyond their training.

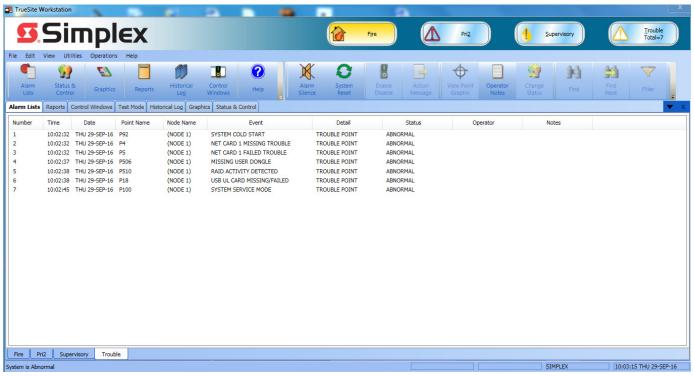


Figure 1. TrueSite Workstation Sample Alarm Lists Screen

Graphics Screens

Site and Floor Plan Details. Graphics screens can provide easily recognizable site plan and floor plan information. The level of detail can be customized for the specific facility to easily and accurately direct the operator to the immediate area of interest.

Graphic Screen Controls. The graphic portion of the screen below is shown as a main screen but could be set to float and be moved to another monitor if desired. Icons can be added to identify the location and type of the device of interest and the graphics control toolbar (located at the top of the graphic) can be used to pan and zoom for more precise detail. Programmable coverage zones can be added with selectable area and zoom level. A fixed area site plan (key plan) with action buttons and screen locator can be added as shown below. Pan and zoom are tracked by a green rectangle in the key plan.

Custom Banner and Main Screen Background.

The banner area shown with a Simplex logo in Figure 1 can be customized (bitmap area is 2250 x 68 pixels). The main screen background (viewable prior to login) can be customized with a bitmap of up to 1000 x 525 pixels.

Action Messages. In addition to screen text or graphic information, the operator can be presented with specific action messages that provide emergency response information and directions. These action messages are easily field edited for local requirements. The appropriate action message in the screen below would be found in the Acknowledge dialog box.

Auto-Jump to Graphics or Alarm List. Select whether activity should cause a jump to a list format or to the associated graphic screen.

Supported Graphics Formats:

- DWG Import Formats: AutoCAD R9, 10, 11-12, 13, 14, 2000-2002, 2004-2006, 2007-2009, 2010-2011
- DXF Import Formats: AutoCAD R14 and 2000
- Export Formats: AutoCAD 2000 DWG/DXF format (allows editing in AutoCAD 2000 or later)
- Import drawing files: DWG, WGS, IMS/GCC DOC files, WMF, BMP, GIF, and JPG

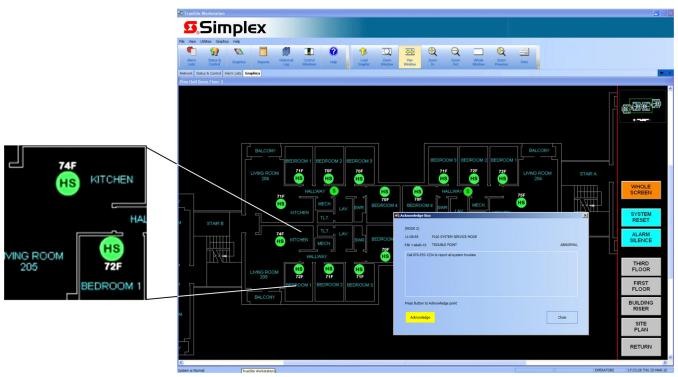


Figure 2. TrueSite Graphic Annunciator Sample Graphic Screen with Detail Enlargement and Acknowledge Box (Note: This sample graphic screen demonstrates heat sensors (HS) dynamically displaying their local temperature readings)

Network Diagnostics

Graphical Network Status Views. Automatic, built-in diagnostics are available to provide graphical views of Network topology and Network status. Missing communications links due to wiring breaks or shorts as well as inactive network nodes are indicated clearly to guide in returning the system to normal. Information screens are available to provide detail about each specific network node. Network level functions such as timekeeper node and monitor node are indicated as well as identification of the node being used for the diagnostic.

Multiple Network Connections

When extensive network expansion or interconnection of existing, separate networks is required, up to seven (7) network loops may be connected to the TrueSite Graphic Annunciator. Each network loop is connected to its own network interface module allowing the annunciator to appear as a node in each individual loop.

With a multi-loop network connection, the TrueSite Graphic Annunciator is a node member of each network loop with up to 98 additional nodes per loop. This allows up to 686 total nodes and the TrueSite Graphic Annunciator (687 total) to be interconnected.

Multi-Loop Operation Features

Improved survivability:

- Individual network loops operate independently
- In the event of loss of one or more loops, remaining loops continue to operate

Loop independence:

- Loops can operate at different data rates to satisfy individual conditions (9600 or 57,600 bps, selectable per loop)
- New loops can be added without impacting existing loops

Assists with phased-in system expansion:

- Each loop can be installed as a stand-alone network allowing local node programming to evolve as required
- When construction or renovation reaches completion, loops can be combined for coordinated facility protection

TrueSite Graphic Annunciator hardware requirements:

- Each loop requires a dedicated Network Interface Card with two media modules
- A maximum of 7 Network Interface Cards are allowed per annunciator

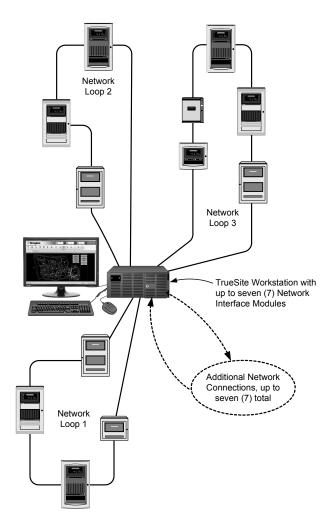
Version Compatibility*

Compatibility with TrueSite Graphic Annunciator requires the 4100ES, 4010ES, or other panels per the following software versions.

Fire Alarm Network Interface			
4190 GCC/IMS/NPU	Master Version 2.07 (or later)		
4100U	Master Version 11.03 (or later)		
4100	Master Version 9.02 (or later)		
4020	Master Version 9.02 (or later)		
4010	Master Version 3.01 (or later)		
4002	Network Firmware Version 3.02.92 (or later)		
2120 (SLI) Interface			
	Master Version F 44 (an later)		

2120 (SLI) Interface	
2120	Master Version 5.44 (or later) Network Interface Version 3.02 (or later)

^{*} TGA 100,000 point capacity applies to ES series panels or DACR points only. Other legacy 4000 series panels are limited to a capacity of 62,500 points on the TGA (can be mixed with ES series panels reporting above the 62,500 point range). A TGA with a 2120 SLI interface is limited to 62,500 points for the entire system (including ES series panels and DACR points). TSW 100,000 point capacity requires TGA Version 3.04 (or higher) and ES Panels at Version 3.03.04 (or higher).



Typical Interface of Multiple Network Loops Using a TrueSite Graphic Annunciator

Product Selection

Produc	et Selection						
C	ategory	Model	Description				
(select Notes: 1. Require compura application from both 2. LAN correquire	onnections Transient essor, see below	4190-8406	TrueSite Graphic Annunciator: for status annunciation only, does not provide control canability:				
Softwa	are Only and	4190-8606	TrueSite Graphic Annunciator Software Only package, refer to page 7 for computer specifications reference (listings and approvals are not applicable); [NOTE: Windows operating system is not provided. For software only packages purchase operating system locally as required.]				
Aitoillia	not Additions	4190-8901	Aftermarket hardware addition				
		4190-8605 4190-7026 4190-7028	Aftermarket so	(minimum), USB ULI onboard video for up	O card, DVD R/W, integrate to two displays (1) SVGA	ache, 4GB RAM, (2) 1TB Hard Drives al audio and amplified speakers, and (1) DVI, (2) RS-232 Serial ports, backplane with (8) PCI, (3) PCIe x 1	
Computer Type (select one as required)		4190-7027 4190-7029	Rackmount	and (1) PCIe x 16 slot, USB keyboard and mouse; charcoal grey housing; Computers are pre-installed with Windows 10 Enterprise 64 bit (includes CD and license) and TrueSite Workstation software (donale not included), 4190-7026 and			
		4190-7030	Desktop	Order with 4190-8901 only. Same PC as 4190-7026 and 4190-7028 except without			
		Model	Size (Diagonal)	Description			
	Maritar Only	4190-7131	21.5" (546 mm)	LCD Monitor for desi	ktop applications	Select one minimum, four maximum, as required per computer choice;	
LCD	Monitor Only	4190-7114	42" (1049 mm)	LCD Monitor for horizapplications	zontal wall mount	connect as SVGA or DVI, both cables are included; touchscreen models	
Color - Monitor		4190-7233	21.5" (546 mm)	Desktop	LCD Monitor with	include separate serial controller cable; black/charcoal grey housings;	
	Monitor with Touchscreen	4190-7234	18.5" (470 mm)	Rack Mount	touchscreen and built-in serial controller	for 3 or 4 monitors select 4190-6038 (32-bit OS) or 4190-6039 (64 bit OS) Dual Video Card as required (see	
		4190-7214	42" (1049 mm)	Wall Mount		below)	
		Model	Description				
	ions Software e per application)	4190-5055 4190-5067	TrueSite Graphic Annunciator Software; requires selection of 4190-8406 or 4190-8606 TrueSite Workstation Mobile Client Feature; quantity of (1) enables TrueSite Graphic Annunciator information to be accessed from compatible mobile devices; access for mobile clients is enabled by entering an authorized feature code at the server; see data sheet S4190-0024 for more information				
Software	Feature Option	4190-5067	TrueSite Workstation Mobile Client Feature; quantity of (1) enables TrueSite Graphic Annunciator				
		4190-6034	needed for 212	20 SLI connections; P		erial ports are required; may be ble terminal block output; up to 2 ection (see below)	
Internal Hardware Options (select as required) 4190-6		4190-6038	Dual Video Card for 32 Bit Operating System, PCI Slot, 1 DVI and 1 VGA output, select two for				
(00.00		4190-6039	Dual Video Card for 64 Bit Operating System, PCIe x 16 Slot, 2 DVI outputs; select one for suppor				
Transier	nt Suppressed	4190-6002				o a standard RS-232 serial port	
Transient Suppressed Connectors (select as required) Transient Suppressor for LAN/WAN connection; required for agency listing							
Graphic Annunciator LAN/WAN connection							
M	lodules (7) maximum)	4190-6061	4190-9829		erface (select Media Mod	ules separately, listed below); PCI Slot	
Media	Modules for lar Network	4190-6036	4190-9822	Wired Media	Modular Network Inter	nd one per output media type, per face; mounts onto Modular Network	
Interface (as required)		4190-6037	4190-9823	Fiber Optic Media	Interface (see above)	(continued on next page)	

TrueSite Graphic Annunciator Equipment Specifications

Computers and Accessories

(Please note that equipment and specifications may vary due to equipment design changes)

Model*	Description	Dimensions	AC Power Input*	
4190-7026 4190-7028 4190-7030	Desktop Computer	16 %" W x 7" H x 17 %" D (429 mm x 178 mm x 448 mm)	2 A @ 120 VAC, 60 Hz (240 W) Operating Range: 95-132 VAC;	
4190-7027 4190-7029	Rack Mount Computer	19" W x 7" H x 17 %" D (483 mm x 178 mm x 448 mm)	180-264 VAC, auto-range; 50/60 Hz	
NA	Rack Mount Keyboard Tray (included with computer)	19" W x 1 ¾" H x 12 ¾" D (483 mm x 44 mm x 324 mm)	NA	

LCD Monitors (Please note that equipment and specifications may vary due to equipment design changes)					
Model*	Description	Dimensions	AC Power Input*		

Model*	Description	Dimensions	AC Power Input*	
4190-7131	21.5" Desktop	20 ³ ⁄ ₁₆ " W x 15" H x 6 ³ ⁄ ₄ " D (513 mm x 381 mm x 171 mm)	0.4 A @ 120 VAC, 60 Hz (48 W) Operating Range: 100-240 VAC, 50/60 Hz	
4190-7233	21.5" Desktop with Touchscreen	20 ³ / ₁₆ " W x 15" H x 8 ¹¹ / ₁₆ " D (513 mm x 381 mm x 221 mm)		
4190-7234	18.5" Rack Mount with Touchscreen	17 3/4" W x 11 1/16" H x 2.022" D (451 mm x 281 mm x 51.4 mm)	1.5 A @ 120 VAC, 60 Hz Operating Range: 100-240 VAC, 50/60 Hz	
4190-7114	42" Horizontal Wall Mount	41 ⁵ / ₁₆ " W x 25 ¹ / ₄ " H x 5" D	2.02 A @ 120 VAC, 60 Hz (243 W)	
4190-7214	42" Horizontal Wall Mount with Touchscreen	(1049 mm x 641 mm x 127 mm)	Operating Range: 100-240 VAC, 50/60 Hz	

Note: Products are Agency listed for 120 VAC. Computers and monitors are shipped with 120 VAC cord; NEMA 5-15P plug to IEC-320 C-13 connector. For use with other voltages, locally obtain a cord in compliance with local safety standards.

Computer Minimum Specifications Reference**

Compater	Outspace: William Opecinications Reference				
Enclosure**	Passive backplane with: 7 PCI slots and 1 CPU slot; security features: key lock reset switch; fan monitor card; locked door protecting access to the CD/DVD R/W drives and one front mounted USB port				
Computer**	Compatible with Microsoft Windows 10 and Windows 7 32 and 64 bit operating systems (see page 1 for specific operating system compatibility); Intel i7 2.1 GHz CPU, or Core 2 Duo 2.1 GHz CPU, 4 GB RAM, 160 GB minimum hard drive; 2 Serial ports, 1 Parallel port, 4 USB ports, dual Gigabit LAN ports, USB keyboard and mouse; SVGA video output with 16 MB VRAM, CD/DVD Drive, PCI and ISA slots (as required), integral audio and amplified speakers, additional ports as required for custom features (e.g. USB, Serial, Parallel, etc.)				

^{**} PLEASE NOTE: Simplex 4190 Series computers are Agency listed for use with TrueSite Graphic Annunciator software. For applications where Agency listings are not required, TrueSite Graphic Annunciator software should be compatible with most computers meeting the stated minimum specifications. However, due to computer manufacturers potentially using unique and/or proprietary drivers, hardware, or other software not tested with TrueSite Graphic Annunciator software, there may be incompatibilities. If other computers are used, proper operation with TrueSite Graphic Annunciator software may require technical adjustments by a qualified computer technician and would be the sole responsibility of the computer supplier and computer manufacturer.

Computer Port Reference (4190-7026, 4190-7027, 4190-7028, 4190-7029 and 4190-7030)

RS-232 Serial Ports	Two standard, up to 9 total with optional 4190-6034 Quad Serial Port Card		
USB Serial Ports	7 total; 5 in the rear (one is used for Server Security Dongle), and 2 in the front behind the locked door		
Ethernet Ports	Two Ethernet 7029ports and one Parallel port		
Event Printing*	For agency listed Proprietary Supervising Station operation and for other operations, if an event printer is desired, a supervised and dedicated Simplex Model 4190-9013 agency listed dot matrix printer is recommended; connection is to USB or Serial RS-232 Port of the Server PC (see data sheet S4190-0011 for printer details)		
Other Printing*	For report, screen, or graphics printing, a Windows compatible printer can be used. Connection can be USB, Serial RS-232, or LAN/WAN connection via Ethernet		
	Event printing (with supervised and dedicated dot matrix printer 4190-9013 as explained above)		
	Auto-print of auto-jump graphics; prints to Windows default printer		
Printable Information	Reports: Historical logs, System Activity, TrueAlarm Status, TrueAlarm Service, Analog Monitor ZAM Calibration, and Active List; displayed reports can print to a LAN connected (unsupervised) printer		
	Screen captures (configurable as negative images to reverse black backgrounds)		
Environmental Specifications			

Environmental Specifications

_

Note: Parallel port printer connection is supported on 32-bit operating systems only.

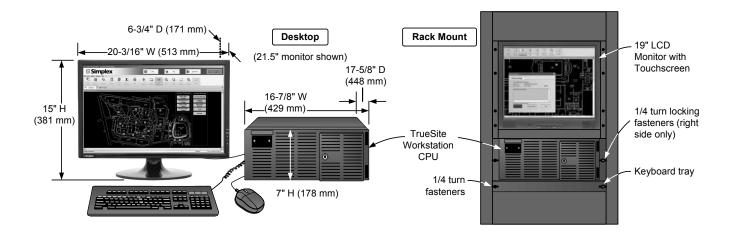
Anti-Virus Software

When the TrueSite Graphic Annunciator is connected to a TCP/IP network other than a dedicated Fire Alarm network, it is highly recommended that regularly updated anti-virus software protection be installed on each connected computer. The TrueSite Graphic Annunciator has been verified as compatible with Symantec EndPoint Protection 12.1.3 and McAfee Enterprise 8.8.

Additional Reference

Description	Document
Installation and Checkout Instructions	579-834
Operation and Application instructions	579-835
Quick Reference Operator Instructions	579-878

Hardware Reference with 21.5" Desktop Monitor and 19" Rack Mount Monitor



TYCO, SIMPLEX, and the product names listed in this material are marks and/or registered marks. Unauthorized use is strictly prohibited.. Microsoft and Windows are trademarks of Microsoft Corporation in the United States and/or other countries. AutoCAD is a trademark of Autodesk, Inc. Symantec is a trademark of Symantec Corporation. McAfee is a trademark of McAfee Inc.

